# Guidelines in lower respiratory tract infections: from diversity to logics



### Paul M. Tulkens

Cellular and Molecular Pharmacology & Center for Clinical Pharmacy Louvain Drug Research Institute Université catholique de Louvain, Brussels, Belgium

http://www.facm.ucl.ac.be

INSPIRATION: CRITICAL ISSUES IN INFECTION MANAGEMENT 22–23 September 2012, Kiev, Ukraine



With approval from the Belgian Common Ethical Platform – visa no. 12/V1/4123/045668

### **Disclosures**

### Financial support from

- the Belgian Fonds de la Recherche Scientifique for basic research on pharmacology antibiotics and related topics
- Université catholique de Louvain for personal support
- Commercial Relationships:
  - AstraZeneca, GSK, Sanofi-Aventis, Bayer HealthCare, Cempra Pharamceuticals, The Medicines Company, Northern Antibiotics
- Other relationships in relation to this talk
  - Belgian Antibiotic Policy Coordination Committee,
  - Belgian Transparency and Reimbursement Committees
  - Participation to EMA expert meetings for novel antibiotics and as Industry supporting expert for assessment of toxicity of older ones

### What this lecture will be about?

- Why guidelines?
- Are guidelines unanimous on defined topics?
- What is the quality of guidelines?
- What could be their limitations in daily clinical practice?
- Towards a conclusion...

the case of the CAP guidelines

# Guidelines: origin, basis and use

- Clinical guidelines aim at guiding decisions and criteria regarding diagnosis, management, and treatment
- Guidelines have been used since the beginning of medicine
- Modern medical guidelines are supposed to be based on critical examination of current evidence, with emphasis on evidencebased rather than eminence-based medicine
- More and more, healthcare professionals must not only know about but apply guidelines or justify why they do not follow them for an individual patient or a group of patients

# **Guidelines: content and goals**

- Modern clinical should identify the most valuable evidence and integrate this knowledge to build optimized decisions trees that should be applicable to the majority of patients, while being sufficiently flexible to accommodate a sufficient level of individual variation
- But guidelines are also often seen as a mean to standardize medical care with 2 potential consequences/goals:
  - to raise quality of care while reducing the risks to patients
  - to achieve the best balance between cost and medical efficacy (broadly speaking)


### **Guidelines: who and where?**

- Guidelines at national or international level by experts and associations that should represent not only healthcare professionals but also patients (individual level) and society (societal level), and published in a variety of forms...
- Guidelines International Network (G-I-N) is the largest web-based database of medical guidelines worldwide



# How to judge guidelines?

- Guidelines should take enough parameters into account (qualitatively and quantitatively) to be pertinent
- Guidelines must linked to the specific variables of the environment in which they will apply
- Guidelines must be applicable and regularly updated
- Guidelines should not be recipes



#### **Editorial**

Clinical practice guidelines: towards better quality guidelines and increased international collaboration

### R Grol\*, FA Cluzeau2 and JS Burgers1

<sup>1</sup>University Medical Centre Nijmegen, Nijmegen, The Netherlands; <sup>2</sup>St George's Hospital Medical School, London, UK

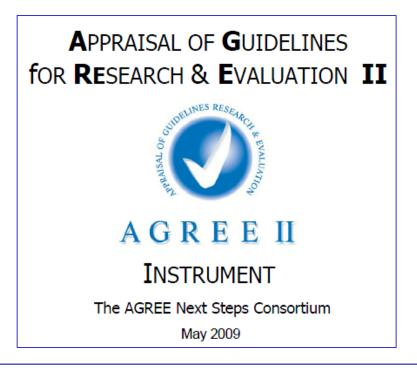
British Journal of Cancer (2003) **89**(Suppl 1), S4-S8. doi:10.1038/sj.bjc.6601077 www.bjcancer.com © 2003 FNCLCC

Keywords: practice guidelines; quality assessment; international network

### The AGREE instrument

- Originally developed through a grant from the European Union
- Published in its version 1 in 2001 (this version is available in Russian)
- Updated as version 2 in 2010 (Russian translation in progress)





### The 6 main domains

### AGREE II INSTRUMENT

- Domain 1. Scope and Purpose
- II. Domain 2. Stakeholder Involvement
- III. Domain 3. Rigour of Development
- IV. Domain 4. Clarity of Presentation
- V. Domain 5. Applicability
- VI. Domain 6. Editorial Independence

\*Appraisal of Guidelines Research and Evaluation – developed through an EU-funded research project and available on http://www.agreetrust.org/

# Looking at the main subdomains

## Scope and purpose

- 1. The overall objective(s) of the guideline is (are) specifically described.
- 2. The health question(s) covered by the guideline is (are) specifically described.
- 3. The population (patients, public, etc.) to whom the guideline is meant to apply is specifically described.



### Stakeholder involvement

- 1. The guideline development group includes individuals from all relevant professional groups.
- 2. The views and preferences of the target population (patients, public, etc.) have been sought.
- 3. The target users of the guideline are clearly defined.



## Rigour of development

- 1. Systematic methods were used to search for evidence.
- 2. The criteria for selecting the evidence are clearly described.
- 3. The strengths and limitations of the body of evidence are clearly described.
- 4. The methods for formulating the recommendations are clearly described.
- 5. The health benefits, side effects, and risks have been considered in formulating the recommendations.
- 6. There is an explicit link between the recommendations and the supporting evidence.
- 7. The guideline has been externally reviewed by experts prior to its publication.
- 8. A procedure for updating the guideline is provided.

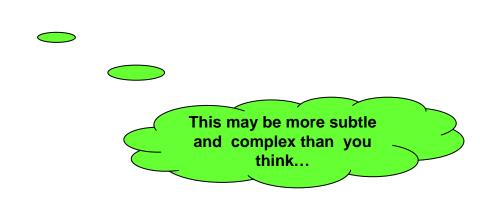


## Applicability

- 1. The guideline describes facilitators and barriers to its application.
- 2. The guideline provides advice and/or tools on how the recommendations can be put into practice.
- 3. The potential resource implications of applying the recommendations have been considered.
- 4. The guideline presents monitoring and/or auditing criteria.



- Editorial Independence
  - 1. The views of the funding body have not influenced the content of the guideline.
  - 2. Competing interests of guideline development group members have been recorded and addressed.



# **Guidelines: are they used?**

 We know that even simple clinical practice guidelines are not as followed as they could be, which raises questions about their utility...

### **Example 1: family practice**

### **BMC Family Practice**



Research article

**Open Access** 

The attitude of Belgian social insurance physicians towards evidence-based practice and clinical practice guidelines

Annemie Heselmans\*1, Peter Donceel†1, Bert Aertgeerts†1,2, Stijn Van de Velde†1,2 and Dirk Ramaekers†1,2,3

BMC Family Practice 2009, 10:64

Conclusion: Although the majority of physicians were positive towards EBM and welcomed more guidelines, the use of evidence and clinical practice guidelines in insurance medicine is low at present. It is in the first place important to eradicate the perceived inertia which limits the use of EBM and to further investigate the EBM principles in the context of insurance medicine. Available high-quality evidence-based resources (at the moment mainly originating from other medical fields) need to be structured in a way that is useful for insurance physicians and global access to this information needs to be ensured.

# **Guidelines: are they used?**

### **Example 2: hospital practice**

Journal of Antimicrobial Chemotherapy (2008) **62**, 189–195 doi:10.1093/jac/dkn143 Advance Access publication 8 April 2008 JAC

# Opposing expectations and suboptimal use of a local antibiotic hospital guideline: a qualitative study

Pieter-Jan Cortoos<sup>1\*</sup>, Karel De Witte<sup>2</sup>, Willy E. Peetermans<sup>3</sup>, Steven Simoens<sup>1</sup> and Gert Laekeman<sup>1</sup>

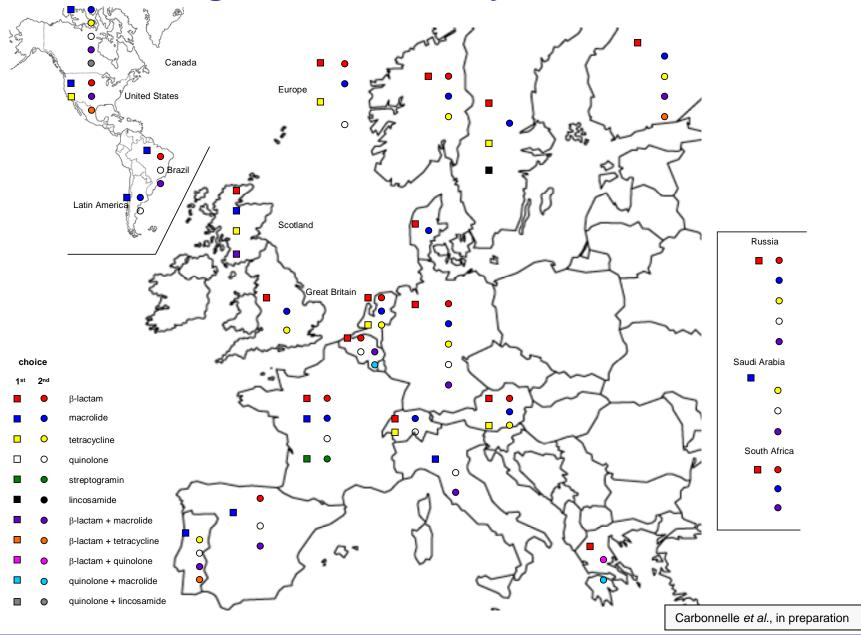
<sup>1</sup>Research Centre for Pharmaceutical Care and Pharmaco-economics, Katholieke Universiteit Leuven, O&N 2, Herestraat 49, PB 521, B-3000 Leuven, Belgium; <sup>2</sup>Centre for Organisation and Personnel Psychology, Katholieke Universiteit Leuven, Tiensestraat 102, PB 3725, B-3000 Leuven, Belgium; <sup>3</sup>University Hospitals of Leuven, Department of General Internal Medicine and Infectious Diseases, Herestraat 49, PB 7003, B-3000 Leuven, Belgium

Conclusions: Locally developed hospital guidelines experience the same barriers as other guidelines. Within one hospital, prescribers have to be seen as a number of different target groups instead of a homogeneous population. For an optimal effect, interventions will have to consider these differences. Also, in order to improve local guideline use and antibiotic consumption, supervisors have to be aware of how their role as opinion leaders can influence residents. Lastly, active guideline distribution and promotion remains critical to ensure efficient guideline use. Future research should focus on how to adapt interventions to these different target groups.

# **Guidelines: are they homogenous?**

- They need not be, if:
  - the diseases are different between geographical areas or groups of patients
  - for infectious diseases, if the epidemiology is different between areas
  - if drug availability is not uniform...
  - if medical and pharmaceutical resources are different
- However, variations are often much larger than may be anticipated from the above considerations...

# **CAP** guidelines: many variations



### A (short)\* summary of variations in Europe... (moderate CAP; empiric)

+ = 1<sup>st</sup> line (+) = alternative

Organization <sup>a</sup> (country or region)	β-lactam <sup>b</sup>	macrolide	tetracycl.	quinolone c	strepto- gramin <sup>d</sup>	β-lactam + macrolide	β-lactam + tetracycl.
ERS/ESCMID¹ Europe	+ (+)	(+)	+	(+)			
AFSSAPS <sup>2</sup> France	+ (+)	+ (+)		(+)	+ (+)		
BTS <sup>3</sup> Great Britain	+	(+)	(+)				
PESC⁴ Germany	+ (+)	(+)	(+)	(+)		(+)	
SEPAR <sup>5</sup> Spain	(+)	+		(+)		(+)	
SPP <sup>6</sup> Portugal		+	(+)	(+)		(+)	(+)

<sup>\*</sup> the full list (30 guidelines) is available upon request

3. http://www.thepcrj.org/journ/vol19/19\_1\_21\_27.pdf

a see back-up slides for definition of acronyms

b amoxicillin most often cited

c levofloxacine or moxifloxacin

<sup>&</sup>lt;sup>d</sup> pristinamycin

<sup>1.</sup> http://www.escmid.org/fileadmin/src/media/PDFs/2News\_Discussions/2Position\_Papers/ICM\_Article\_HAP\_v35\_2009.pdf 2. http://www.em-consulte.com/showarticlefile/143561/pdf\_51690.pdf

<sup>4.</sup> http://media.econtext.de/v1/stream/16-236/acbdd299911a2e9c099c465d9d011062/1274968644/16/236.econtext 5. http://www.archbronconeumol.org/bronco/ctl\_servlet?\_f=40&ident=13075322

<sup>6.</sup> http://www.sppneumologia.pt/sites/sppneumologia.pt/files/pdfs/RPP\_2005\_3\_243\_Praticas.pdf

<sup>7.</sup> http://cid.oxfordjournals.org/content/44/Supplement\_2/S27.full.pdf 8. http://www.archbronconeumol.org/bronco\_eng/ctl\_servlet?\_f=40&ident=13065051

<sup>9.</sup> http://www.jornaldepneumologia.com.br/english/artigo\_detalhes.asp?id=1401

### A comparison of two guidelines separated by an ocean

Clinical situation	North American guidelines	UK guidelines
Initial antibiotic choice for adults hospitalized with low-moderate severity CAP treated in the community	<ul> <li>selected patients with no cardiopulmonary disease or modifying factors</li> <li>→ macrolide alone *</li> <li>outpatients with cardiopulmonary disease or 'modifying factors':         <ul> <li>monotherapy with a quinolone</li> <li>combination β-lactam (high dose) + macrolide or tetracycline.</li> </ul> </li> </ul>	Most patients can be adequately treated with oral antibiotics  Oral therapy with amoxicillin is preferred  When oral therapy is contraindicated, recommended parenteral choices include iv amoxicillin or benzylpenicillin, or clarithromycin
Initial antibiotic choice for adults hospitalized with severe CAP	<ul> <li>If no pseudomonal risk factors</li> <li>β-lactam +macrolide or</li> <li>antipneumococcal quinolone         (gemifloxacin [oral] &gt; moxifloxacin [oral/IV]         &gt; levofloxacin [oral/IV])</li> <li>Note: quinolone &gt; macrolides if suspected or proven Legionella infection</li> <li>If pseudomonas risk factor</li> <li>antipseudomonal β-lactam + ciprofloxacin / high-dose levofloxacin</li> <li>combination aminoglycoside + macrolide or antipneumococcal quinolone</li> </ul>	<ul> <li>IV β-lactamase stable β-lactam (amoxi-clav) + clarithromycin</li> <li>In penicillin-allergic patients,         → 2<sup>d</sup>/3<sup>d</sup> generation cephalosporin + clarithromycin</li> <li>If Legionella is strongly suspected, consider adding levofloxacin</li> </ul>

Adapted from NM.S. Niederman Community-acquired pneumonia. *In* Infectious Diseases (3d edition; J. Cohen, W. Powderly & S. Opal, eds), chap. 27 Elsevier/Mosby, 2010 (ISBN 978-0-323-04579-7). Available on line at http://www.expertconsult.com

20

# Questions to ask when setting guidelines in infectious diseases (with application to CAP)

- How sure are you of the diagnosis?
- Which are the main pathogens and their current resistance patterns?
- How should the therapy be initiated (empiric vs. directed)
- Which level of adverse effects is acceptable?
- Which patients do you mainly treat?
- Does cost matter?
- What are your real choices?

# Main pathogens (a short view)

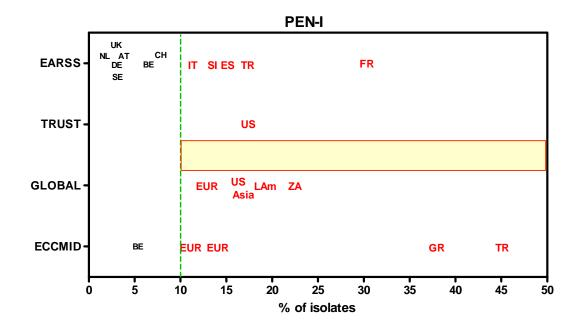
Pathogen	Frequency (%)
No pathogen identified	49.8
Streptococcus pneumoniae	19.3
Viruses	11.7
Mycoplasma pneumoniae	11.1
Chlamydia pneumoniae	8.0
Haemophilus influenzae	3.3
Legionella spp	1.9
Other organisms	1.6
Chlamydia psittaci	1.5
Coxiella burnetii	0.9
Moraxella catarrhalis	0.5
Gram-negative enteric bacteria	0.4
Staphylococcus aureus	0.2

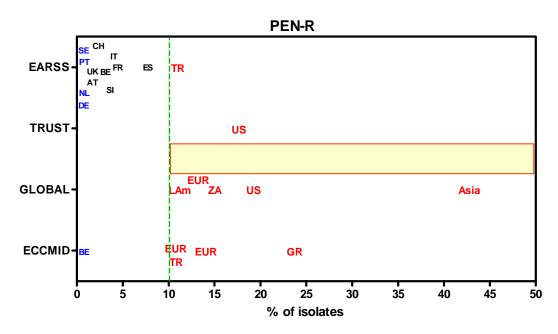
Woodhead M. Eur Respir J Suppl 2002;36:20s-7s.

# Resistance of S. pneumoniae\*

\*Analysis of resistance to penicillins (with CAP as main indication) in surveillance systems or publications (S. pneumoniae)

- EARSS: European Antimicrobial Surveillance system
- TRUST: Tracking Resistance in the United States Today
- GLOBAL: Global Landscape On the Bactericidal Activity of Levofloxacin
- ECCMID: abstracts of the 18-20th European Congress of Clinical Microbiology and Infectious Diseases





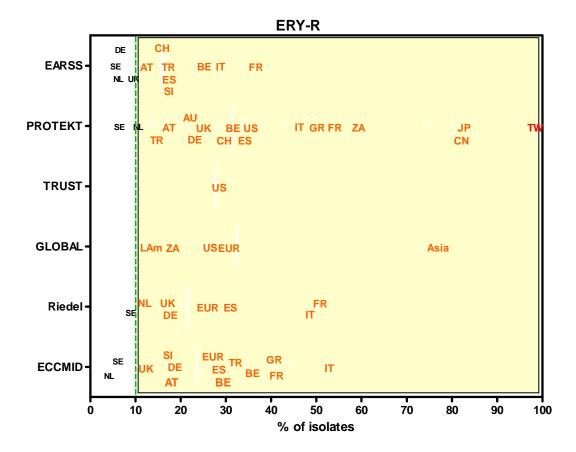
Carbonnelle et al., in preparation

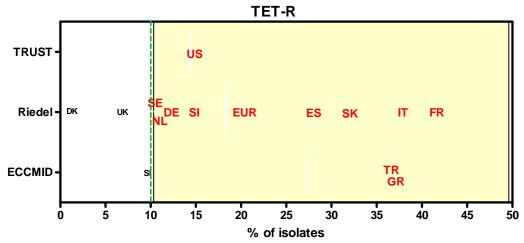
# Resistance of S. pneumoniae\*

\*analysis of resistance of eryhromycin and doxycycline (with CAP as main indication) in surveillance systems or publications (S. pneumoniae)

- EARSS: European Antimicrobial Surveillance system
- PROTEKT: Prospective Resistant
   Organism Tracking and Epidemiology for the Ketolide Telithromycin
- TRUST: Tracking Resistance in the United States Today
- GLOBAL: Global Landscape On the Bactericidal Activity of Levofloxacin
- **Riedel:** Eur J Clin Microbiol Infect Dis. 2007 Jul;26(7):485-90.
- ECCMID: abstracts of the 18th European Congress of Clinical Microbiology and Infectious Diseases

Carbonnelle et al., in preparation





## The message: make and use surveillance studies

# Countries should know THEIR resistance patterns!

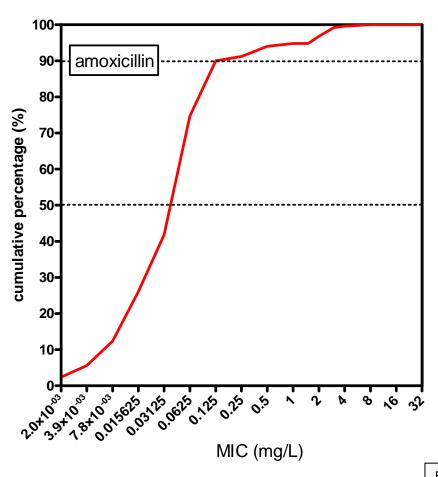


# What are breakpoints?

To be honest, I always wondered ...



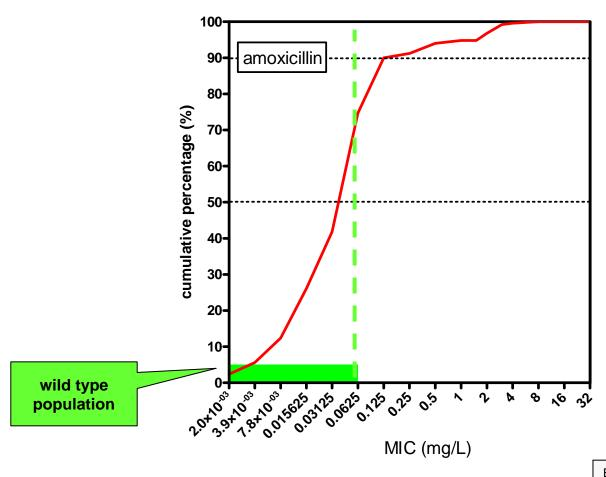
## MICs is a continuous variable...



Belgian data:

Lismond et al. Int. J. Antimicrob Agents. 2012 Mar;39(3):208-16.

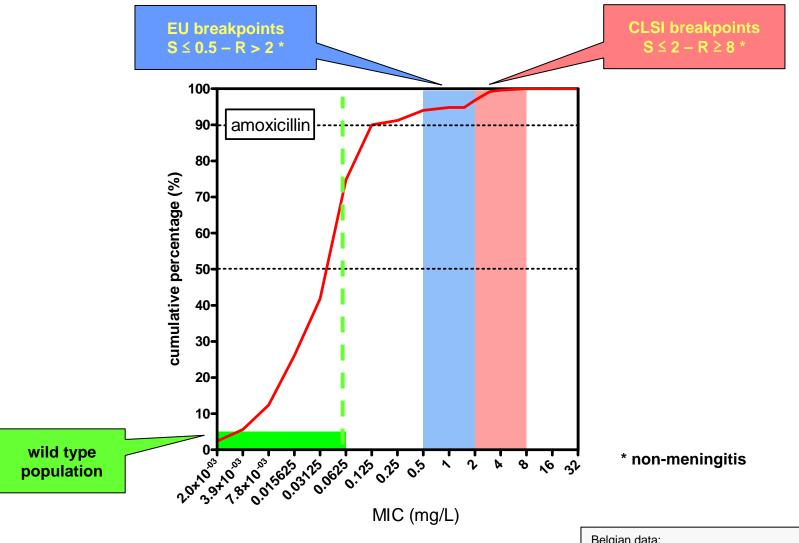
# MICs is a continuous variable... on which you can add information...



Belgian data:

Lismond et al. Int. J. Antimicrob Agents. 2012 Mar;39(3):208-16.

## MICs is a continuous variable... on which you can add information...



Belgian data:

Lismond et al. Int. J. Antimicrob Agents. 2012 Mar;39(3):208-16.

# Warning about breakpoints (EUCAST vs. CLSI) for S. pneumoniae (non meningitis)

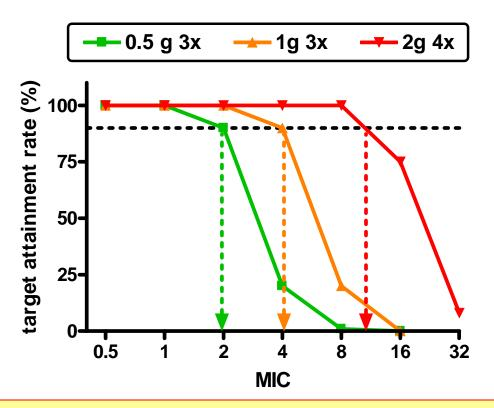
- With the new CLSI breakpoint for S. pneumoniae (MIC ≥ 8 mg/L),
   very few isolates will be defined as resistant....
- In fact, most experts believe that CAP caused by organisms with a penicillin MIC of 4 mg/L or higher (still an uncommon finding), can lead to an increased risk of death.<sup>1</sup>
- For that reason, Europe has maintained its R breakpoint at > 2 mg/L.<sup>2</sup>
- Dosage adaptation over the original 250 mg BID is necessary for isolates with MIC > 0.125 (→ 0.5 g TID, 1 g TID, ...)

<sup>1.</sup> Feikin DR, et al. Am J Public Health 2000;90(2):223-9.

<sup>2.</sup> EUCAST clinical breakpoints (http://www.eucast.org)

# Working by MIC...: the EUCAST approach

Amoxicillin target attainment rate for f T > MIC = 40%



By increasing dose and schedule, you may cover bacteria with MIC ranging from 2 mg/L ( $R_x$  0.5 g q8h) to 8 mg/L ( $R_x$  2 g q6h)



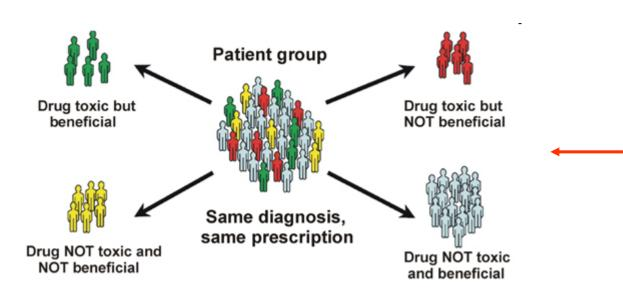
# Side effects...




therapy?



### side effects?





Class	Drugs	Frequent or serious side effects
β-lactams	amoxicillin	<ul> <li>Anaphylactic reactions</li> <li>Clostridium difficile-associated colitis</li> <li>Digestive tract: diarrhoea, nausea</li> <li>CNS: agitation, anxiety, insomnia, confusion, convulsions, behavioural changes, and/or dizziness.</li> </ul>
	Amoxicillin – clavulanic acid	<ul> <li>Anaphylactic reactions</li> <li>Clostridium difficile-associated colitis</li> <li>Hepatic toxicity, including hepatitis and cholestatic jaundice</li> <li>Digestive tract: diarrhoea, nausea</li> <li>CNS: agitation, anxiety, insomnia, confusion, convulsions, behavioural changes, and/or dizziness</li> </ul>
	cefuroxime	<ul> <li>Anaphylactic reactions and cutaneous eruptions</li> <li>Nephrotoxicity (aggrav. with loop diuretics)</li> <li>Hepatic toxicity</li> <li>Clostridium difficile-associated colitis</li> </ul>
	ceftriaxone	<ul> <li>Anaphylactic reactions and cutaneous eruptions</li> <li>Digestive tract:diarrhoea, nausea</li> <li>Clostridium difficile-associated colitis</li> <li>Hematologic disturbances (éosinophilia, leucopenia, granulopenia, thrombopenia)</li> <li>Hepatic and biliary toxicities (precipitation of Ca<sup>++</sup> salt)</li> <li>CNS: cephalalgia, vertigo</li> </ul>

<sup>\*</sup> based on an analysis of the respective labelling (SmPC or equivalent)

Class	Drugs	Frequent or serious side effects		
Macrolides	clarithromycin	<ul> <li>Anaphylactic reactions</li> <li>Clostridium difficile-associated colitis</li> <li>Drug interactions (CYP450)</li> <li>Hepatic toxicity, including hepatitis and cholestatic jaundice</li> <li>Palpitations, arrhythmias including prolonged QTc</li> <li>Digestive tract: diarrhoea, nausea, vomiting, abnormal taste</li> <li>CNS: headache, confusion,</li> </ul>		
	azithromycin	<ul> <li>Anaphylactic reactions</li> <li>Clostridium difficile-associated colitis</li> <li>Drug interactions (CYP450), less frequent than with other macrolides</li> <li>Hepatic toxicity, including hepatitis and cholestatic jaundice</li> <li>Digestive tract: diarrhoea, nausea, abdominal pain</li> <li>CNS: dizziness, fatigue, vertigo,</li> <li>Genitourinary: nephritis, vaginitis</li> </ul>		
	telithromycin	<ul> <li>Anaphylactic reactions and allergic skin reactions</li> <li>Clostridium difficile-associated colitis</li> <li>Hepatotoxicity</li> <li>Visual disturbance</li> <li>Loss of consciousness</li> <li>Respiratory failure in patients with myastenia gravis</li> <li>QTc prolongation</li> <li>Drug interactions (CYP450)</li> <li>Digestive tract: diarrhoea, nausea, vomiting, dysgueusia</li> <li>CNS: headache, dizziness</li> </ul>		

<sup>\*</sup> based on an analysis of the respective labelling (SmPC or equivalent)

Class	Drugs	Frequent or serious side effects
fluoroquinolones	levofloxacin	<ul> <li>Anaphylactic reactions and allergic skin reactions</li> <li>Clostridium difficile-associated colitis</li> <li>Hematologic toxicity</li> <li>Hepatotoxicity</li> <li>Central nervous system effects: headache, insomnia, dizziness, convulsions</li> <li>Musculoskeletal: tendinopathies</li> <li>Peripheral neuropathy</li> <li>Prolongation of the QTc interval and isolated cases of torsade de pointes</li> <li>Digestive tract: nausea, diarrhoea</li> </ul>
	moxifloxacin	<ul> <li>Anaphylactic reactions and allergic skin reactions</li> <li>Clostridium difficile-associated colitis</li> <li>Musculoskeletal: Tendinopathies</li> <li>Peripheral neuropathy</li> <li>Prolongation of the QT interval</li> <li>Central nervous system effects: headache, insomnia, dizziness, convulsions</li> <li>Digestive tract: nausea, diarrhoea</li> </ul>

<sup>\*</sup> based on an analysis of the respective labelling (SmPC or equivalent)



### Conclusions so far:

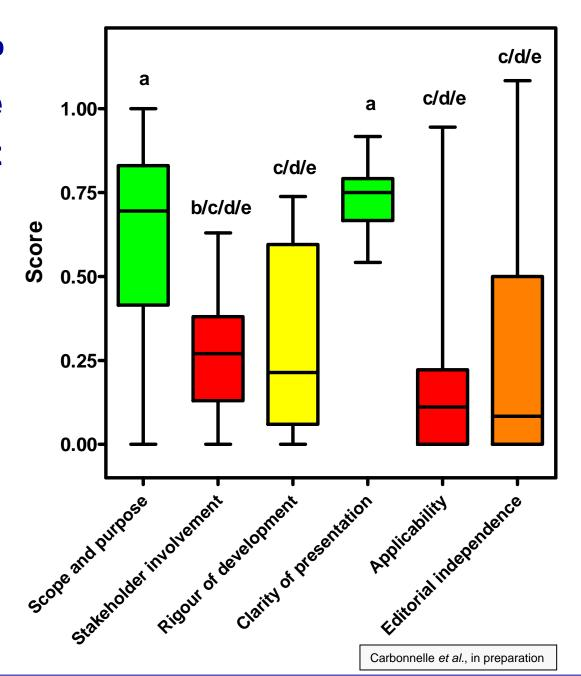
- All antimicrobials used in RTI are associated with known toxicities
- The main point will be the recognition of patients at risk (exclusions)
- The next point will be a correct evaluation of the benefit / risk ratio in the specific environment and for the specific patient

Do not say that ...




# Analysis of 30 CAP guidelines with the AGREE Instrument

- Mean scores presented as 'boxes and whiskers' (lowest to highest with 25 -75% and median.
- Scores of domains with different letters are significantly different from each other (Kruskal-Wallis test with Dunn's Multiple Comparison Test)



37

## The 3 major "points for attention" in guidelines



Are they regularly updated and modernized?



Are they not too

dogmatic?

Can they really be used for most patients?



## Guidelines: we need to read more ...



"The year 6545 (from the creation of the world - Tr.), the said Yaroslav, son of Vladimir, filled the hearts of the faithful flock with words from books. Man derives great benefit from reading books."

## **Conclusions** (and food for thought)

- Guidelines are interesting and most probably useful
- Their writing is a difficult exercise and their implementation is a long journey (unsurprisingly)
- They MUST remain open to accommodate for local and special situations, with the primary emphasis on epidemiology
- At the end of the day, it will be the doctor's choice, but that choice
   MUST be rational and based on best evidence applied to the patient
- Societal responsibility (in this case, the emergence of resistance) should not be ignored\*
- Economic responsibility is also important, although the acquisition costs of antibiotics are MUCH lower than those of many other drugs\*

<sup>\*</sup>Not addressed in this lecture but do ask questions...

**Back-up slides** 

### A comparison of two guidelines separated by an ocean

Clinical situation	North American guidelines	UK guidelines
Timing of antimicrobials	Administer initial antibiotic therapy as soon as possible, after firmly establishing the presence of pneumonia	Antibiotics should be given as soon as possible and within 4 h of clinical diagnosis
Initial choice of antimicrobials	Treat all patients for pneumococcus (including DRSP) and for the possibility of atypical pathogen co-infection (if endemic rates in the community support a role for these organisms)	Treat all patients for pneumococcus. Other pathogens should be considered only in more severe cases or specific clinical situations
Initial antibiotic choice for adults hospitalized with low-moderate severity CAP treated in the community	<ul> <li>selected patients with no cardiopulmonary disease or modifying factors         → macrolide alone *</li> <li>outpatients with cardiopulmonary disease or 'modifying factors':         <ul> <li>monotherapy with a quinolone</li> <li>combination β-lactam (high dose) + macrolide or tetracycline.</li> </ul> </li> </ul>	Most patients can be adequately treated with oral antibiotics  Oral therapy with amoxicillin is preferred  When oral therapy is contraindicated, recommended parenteral choices include iv amoxicillin or benzylpenicillin, or clarithromycin

<sup>\*</sup> Caution: a macrolide alone should only be used in outpatients or inpatients with no risk factors for resistant *S. p.* enteric Gram-negatives or aspiration

Adapted from NM.S. Niederman Community-acquired pneumonia. *In* Infectious Diseases (3d edition; J. Cohen, W. Powderly & S. Opal, eds), chap. 27 Elsevier/Mosby, 2010 (ISBN 978-0-323-04579-7). Available on line at http://www.expertconsult.com

## Main pathogens: a more realistic view

Outpatient, no cardiopulmonary disease or modifying factors	Streptococcus pneumoniae, Mycoplasma pneumoniae, Chlamydophila pneumoniae (alone or as mixed infection), Haemophilus influenzae, respiratory viruses, others (Legionella spp., Mycobacterium tuberculosis, endemic fungi)
Outpatient, with cardiopulmonary disease and/or modifying factors, or HCAP with no resistance risk factors	All of the above plus <b>drug-resistant</b> <i>Streptococcus pneumoniae</i> , enteric Gram-negatives and possibly anaerobes (with aspiration)
Inpatient, with cardiopulmonary disease and/or modifying factors, or HCAP with no resistance risk factors	Streptococcus pneumoniae (including resistant), H. influenzae, Mycoplasma pneumoniae, C. pneumoniae, mixed infection (bacteria plus atypical pathogen), enteric Gram-negatives, anaerobes (aspiration), viruses, Legionella spp., others (Mycobacterium tuberculosis, endemic fungi, Pneumocystis jirovecii)
Inpatient, with no cardiopulmonary disease or modifying factors	All of the above, but resistant S.p. and enteric Gram-negatives are unlikely
Severe CAP, with no risks for Pseudomonas aeruginosa	Streptococcus pneumoniae (including <b>resistant</b> ), Legionella spp., H. influenzae, enteric Gram-negative bacilli, Staphylococcus aureus, Mycoplasma pneumoniae, respiratory viruses, others (C. pneumoniae, Mycobacterium tuberculosis, endemic fungi)
Severe CAP, with risks for <i>P. aeruginosa</i> , or HCAP with resistance risk factors	All of the above pathogens, plus <i>P. aeruginosa</i>

Adapted from NM.S. Niederman Community-acquired pneumonia. *In* Infectious Diseases (3d edition; J. Cohen, W. Powderly & S. Opal, eds), chap. 27 Elsevier/Mosby, 2010 (ISBN 978-0-323-04579-7). Available on line at http://www.expertconsult.com

43

## Which resistance?

Organisms	Antibiotic class	Main mechanism	Clinical consequence		
S. pneumoniae	β-lactams (pénicillins/ cephalosporins)	altered sequence in PBPs (2B, 2X, 1A; mosaic genes) with progressive increase in MIC	'intermediate' isolates still clinically susceptible with increase of dose and frequency of administration		
	macrolides, tetracyclines,	efflux (mefA)	intermediate (but)		
	fluroquinolones	target alteration (ermB)	full resistance		
H. influenzae *	β-lactams	β-lactamase	full resistance (reversed by clavul. acid)		
		alteration of PBPs	increase in MIC (clinically rare)		
Mycoplasma, Chlamydia, Legionella **	macrolides fluroquinolones	target alteration (ribosomal / gyrase)	full resistance (clinically rare / exceptional)		

- macrolides are poorly active against H. influenzae (no EUCAST breakpoint)
- \*\* β-lactams are intrinsically poorly active against Mycoplasma and Chlamydia and poorly active against Legionella is because of its intracellular character

#### Information from:

- D.M. Musher. Streptooccus pneumoniae. In: Principles and Practice of Infectious Diseases, 7th Ed. Mandell et al. eds. chapter 200, Elsevier; available on line at http://www.expertconsult.com
- NM.S. Niederman Community-acquired pneumonia. In Infectious Diseases (3d edition; J. Cohen, W. Powderly & S. Opal, eds), chap. 27 Elsevier/Mosby, 2010 (ISBN 978-0-323-04579-7). Available on line at http://www.expertconsult.com
- and other original publications (in PubMed)

## Limitations in daily practice: an example from general practice

 Lack of involvement of stakeholders and lack of applicability: analysis of the compliance to a guideline by GP's using the 'Lot Quality Assurance Sampling approach' (in-depth interview)

Indication	Introductory comment	1st line treatment	2 <sup>d</sup> line (and condition)
acute RTI (adult * <b>)</b>	<ul> <li>Acute bronchitis: an antibiotic is not indicated</li> <li>Community acquired pneumonia: antibiotic (oral) if lethal risk is low (otherwise, hospitalization is required)</li> </ul>	<ul> <li>without co-morbidity:         amoxicillin</li> <li>with co-morbidity:         amoxicillin-clavulanic         acid</li> <li>(if no improvement after         48 h, add a macrolide)</li> </ul>	<ul> <li>if non-IgE-mediated allergy to penicillin: cefuroxime axetil</li> <li>if type I allergy to penicillin moxifloxacin</li> </ul>
COPD exacerbation	An antibiotic is, generally speaking, not indicated except for patients with fever (> 38° C), VEMs < 30% of normal values, alteration of the general status and/or no improvement of a non-antibiotic treatment within 4 days in non severe or 3 days in severe exacerbations	- amoxicillin - with co-morbidity: amoxicllin-clavulanic acid  (if no improvement after 48 h, replace amoxicillin by amoxicillin-clavulanic acid)	<ul> <li>if non-IgE-mediated allergy to penicillin: cefuroxime axetil</li> <li>if type I allergy to penicillin moxifloxacin</li> </ul>

Feron *et al.* Pathologie Biologie (Paris) (2009) 57:61-64, and Feron *et al.* in preparation

## Limitations in daily practice: an example from general practice

 Main <u>medical</u> reasons for not following the guidelines shown on the previous slide (LQAS; n=30)

Subcategory	Specific reason(s) mentioned (by order of decreasing number of occurences) *
perceived severity of the disease or disease considered as requiring antibiotic treatment	<ul> <li>duration/worsening of the symptoms (21)</li> <li>worsening of the general status (19)</li> <li>local signs of severity (15) (throat, ear, sinus, ganglions, amygdale; severe discharge)</li> <li>overall suggestive clinical examination (10)</li> <li>pain (9)</li> <li>fever (7)</li> <li>coloured / abnormal sputum (6)</li> <li>presentation similar to a recent infection successfully treated with an antibiotic (5)</li> <li>uncertainty upon auscultation (4)</li> <li>previous treatment ineffective (3)</li> <li>dyspnoea (2)</li> <li>familial epidemic (2)</li> <li>certainty of a bacterial infection (1)</li> </ul>
- fragility of the patient or whit risk	<ul> <li>objectively frail patient (13) (aged, child, overall status or concurrent immunosuppressive medication)</li> <li>general medical history (personal or familial) (11)</li> <li>established co-morbidity (6)</li> <li>COPD patient (5)</li> <li>risk of bacterial surinfection (3)</li> <li>smoker (2)</li> <li>patient not previously known by the prescriber (1)</li> </ul>
- uncertainty of the etiological diagnostic	<ul> <li>- while waiting for the microbiological results (2)</li> <li>- suspicion of organism causing atypical pneumonia (1)</li> <li>- diagnostic uncertain and possibly worse than thought (1)</li> </ul>

Feron *et al.* 18th European Congress of Clinical Microbiology and Infectious Diseases (ECCMID)Barcelona, Spain, 19-22 April 2008 Feron *et al.* in preparaton

## Are CAP guidelines based on the risk of emergence of resistance: the case of fluoroquinolones...

Journal of Antimicrobial Chemotherapy (2007) **60**, 965–972 doi:10.1093/jac/dkm292 Advance Access publication 10 August 2007 JAC

Selection of quinolone resistance in *Streptococcus pneumoniae* exposed *in vitro* to subinhibitory drug concentrations

Laetitia Avrain<sup>1</sup>, Mark Garvey<sup>2</sup>, Narcisa Mesaros<sup>1</sup>, Youri Glupczynski<sup>3</sup>, Marie-Paule Mingeot-Leclercq<sup>1</sup>, Laura J. V. Piddock<sup>2</sup>, Paul M. Tulkens<sup>1</sup>, Raymond Vanhoof<sup>4</sup> and Françoise Van Bambeke<sup>1</sup>\*

<sup>1</sup>Université Catholique de Louvain, Unité de Pharmacologie Cellulaire et Moléculaire, Brussels, Belgium;
<sup>2</sup>University of Birmingham, Division of Immunity and Infection, Birmingham, UK; <sup>3</sup>Université Catholique de Louvain, Cliniques Universitaires de Mont-Godinne, Laboratoire de Microbiologie, Yvoir, Belgium;
<sup>4</sup>Pasteur Instituut, Antibiotica Resistentie en Nosocomiale Infecties, Brussels, Belgium

J Antimicrob Chemother 2010; **65**: 2076–2082 doi:10.1093/jac/dkq287 Advance Access publication 13 August 2010 Journal of Antimicrobial Chemotherapy

## Fluoroquinolones induce the expression of patA and patB, which encode ABC efflux pumps in Streptococcus pneumoniae

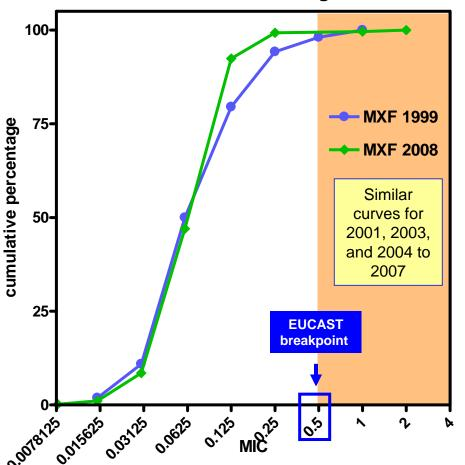
Farid El Garch<sup>1</sup>†, Ann Lismond<sup>1</sup>, Laura J. V. Piddock<sup>2</sup>, Patrice Courvalin<sup>3</sup>, Paul M. Tulkens<sup>1</sup> and Françoise Van Bambeke<sup>1</sup>\*

<sup>1</sup>Pharmacologie cellulaire et moléculaire, Louvain Drug Research Institute, Université catholique de Louvain, Brussels, Belgium; <sup>2</sup>School of Immunity and Infection, College of Medical and Dental Sciences, University of Birmingham, Birmingham, UK; <sup>3</sup>Institut Pasteur, Unité des Agents antibactériens, Paris, France

Avrain L, et al. J Antimicrob Chemother 2007;60(5):965-72. El Garch F, et al. J Antimicrob Chemother 2010;65(10):2076-82.

## Moxifloxacin MIC's against *S. pneumoniae* in Belgium from 1999 to 2008

## S. pneumoniae susceptibility to moxifloxacin in Belgium



#### From data of a national collection

- Non invasive respiratory tract infections
- similar results in 2008 for a collection of S.penumoniae from clinically-confirmed CAP)

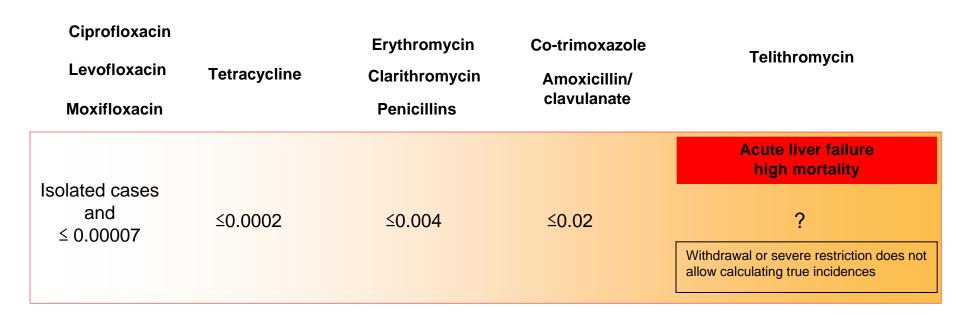
 Surveys from the Belgian Scientific Institute for Public Health for S. pneumoniae from community isolates (n=156 in 1999 and 448 in 2008)

48

- Data available yearly for 1999 through 2008
- http://www.iph.fgov.be

Vanhoof RLM, et al. 19th European Congress of Clinical Microbiology and Infectious Diseases. May, 16-19 2009, Helsinki.

## Is hepatotoxicity a problem for primary care physicians treating CAP?



Hepatotoxicity risk of antibiotics: percentage of prescriptions for antibiotics with main indications for use in the community setting

## **Guidelines and innovation**

- If guidelines allow for a fully satisfactory treatment, we need no innovation...
- But what if innovation fulfills an unmet need?
- The problem will be the market anticipated by the discoverer for the innovation...but...
- In infectious diseases, the 'unmet need' is infections caused by resistant organisms, which, hopefully, is a small market...
- As a consequence, either:
  - Novel antibiotics MUST be expensive, or
  - Their 'too large' promotion (beyond resistant organisms) will clash with guidelines...

## **Guidelines and Innovation**

- Can novel antibiotics be limited in use and be part of the guidelines for situations when the others fail?
- Yes, if:
  - They are discovered and developed cheaply...
  - Their discovery/development uses resources than those usually devoted by industry for these tasks (e.g. tuberculosis...)
  - They do what anticancer drugs have been doing...

### 'Best treatment' acquisition costs

- For CAP: €200 (see next slide)
- 1-year survival from cancer: €2,000 to >€20,000

(based on my experience as a member of the Belgian Committee for Drug Reimbursement)

## **Drug acquisition costs for treatment of CAP\***

Treatment DDE		0031 ( 9		Recommended daily dose (RDD) in g <sup>d</sup>		RDD acquisition cost (€) °		Treatment duration (days) <sup>b</sup>		Treatment acquisition cost (€)	
		min. b	max. c	min.	max.	min.	max.	min.	max.	min. <sup>f</sup>	max. <sup>g</sup>
1st line given alon	ne										
amoxicillin	1	0.75	1.14	1.5	3	1.13	3.42	7	14	7.88	47.88
doxycycline	0.1	0.29	1.02	0.2/(0.1)	0.3	0.58	3.05	5	10	2.89	30.45
erythromycin	1	1.33	1.33	1	4	1.33	5.32	7	7	9.31	37.24
clarithromycin	0.5	1.05	2.85	1	1	2.09	5.69	7	10	14.63	56.90
roxithromycin	3	1.94	3.16	0.3	0.6	1.94	6.32	7	10	13.59	63.18
azithromycin	3	1.96	3.36	0.5	1.5	3.26	5.60	3	3	9.78	16.80
clindamycin	1.2	5.12	6.00	0.9	0.9	3.84	4.50	7	7	26.90	31.50
2 <sup>nd</sup> line or combir	nations										
co-amoxiclav	1	1.08	1.43	1.875	1.89	2.50	1.43	5	7	9.45	17.52
amoxicillin +azithromycin	1/0.3	2.71	4.50	3/0.5	3/0.5	5.51	9.02	10/3	10/5	32.28	62.20
amoxicillin +clarithromycin	1/0.5	1.80	3.99	3/1	3/1	4.34	9.11	10	10	43.40	91.10
telithromycin	0.8	3.30	3.65	0.8	0.8	3.30	3.65	7	10	23.07	36.48
levofloxacin	0.5	4.41	6.38	0.5	1	4.41	12.75	7	10	30.87	127.50
moxifloxacin	0.4	4.40	5.50	0.4	0.4	4.40	5.50	7	10	30.77	54.96

<sup>\*</sup>Based on guidelines (min – max) and European open pharmacy retail acquisition prices (calculator for adaptation to other prices available on request)

Carbonnelle et al., submitted

### Guideline setting organizations with data used for this presentation

- ERS/ESCMID: European Respiratory Society/European Society of Clinical Microbiology and Infectious Diseases
- **AFSSAPS**: Agence Française de Sécurité Sanitaire des Produits de Santé (France)
- ASP: Antibiotikasenteret for primærmedisin (Norway)
- BAPCOC: Belgian Antibiotic Policy Coordination Committee (Belgium)
- BTS: British Thoracic Society (United Kingdom)
- DSMF/SLD/SYY: Duodecim Societas Medicorum Fennica/Suomalaisen Lääkäriseuran Duodecimin/Suomen Lastenlääkäriyhdistyksen/Suomen Yleislääketieteen Yhdistys (Finland)
- CIO (SFN): Commissione Controllo Infezioni Ospedaliere (San Filippo Neri) (Italy)
- **IRF**: Institut for Rationel Farmakoterapi (Denmark)
- **KEEL**: Κέντρο Ελέγχου και Πρόληψης Νοσημάτων (Greece)
- OEGI: Österreichische Gesellschaft für (Austria)
- PESC/GRS/GSI/CAPNETZ: Paul-Ehrlich Society for Chemotherapy/German Respiratory Society/German Society for Infectiology/Competence Network Community-Acquired Pneumonia KompetenzNETZwerk (Germany)
- RRS/IACMAC: Russian Respiratory Society/Interregional Association of Clinical Microbiology and Antimicrobial Chemotherapy (Russia)
- SEPAR: Sociedad Española de Neumología y Cirugía Torácica (Spain)
- SILF: Svenska Infektionsläkarföreningen (Sweden)
- SIGN: Scottish Intercollegiate Guidelines Network (Scotland)
- SPILF: Société de Pathologie Infectieuse de Langue Française (France and other French-speaking countries)
- SPP: Sociedade Portugesa de Pneumologia (Portugal)
- SSI: Swiss Society for Infectious Diseases (Switzerland)
- SWAB: Stichting Werkgroep AntibioticaBeleid (The Netherlands)
- CIDS/CTS: Canadian Infectious Disease Society/Canadian Thoracic Society (Canada)
- IDSA/ATS: American Thoracic Society Infectious Diseases Society of America (United States of America)
- ALAT: Asociación Latinoamericana del Tórax (Latin America)
- BTA: Brazilian Thoracic Association (Brazil)
- SACAPWG: Saudi Arabian Community Acquired Pneumonia Working Group (Saudi Arabia)
- SATS: South African Thoracic Society

Carbonnelle et al., submitted

**Questions (multiple choice)** 

## About outcomes...

The mortality of CAP is still high (up to 15-30 %). In your opinion, this is because

- 1. antibiotics are poorly active
- 2. of patient's factors (age, co-morbidities)
- current treatments fail to correct for inflammation
- 4. non of these reasons

Give <u>your first choice</u> amongst the 4 possibilities given above

## **About choice of guidelines...**

Which guidelines do you most trust and use

- 1. your national guidelines
- 2. the British guidelines
- 3. the US guidelines
- 4. none

Give your first choice amongst the 4 possibilities given above

## **About content of guidelines...**

US and British guidelines and fluoroquinolones

- 1. both recommend them
- 2. only the US
- 3. neither the US nor the British
- 4. I do not know

Give <u>your first choice</u> amongst the 4 possibilities given above

## About antibiotic resistance...

What is your perception of antibiotic resistance in your practice (as a prescriber)

- 1. I'm very concerned and pay full attention
- 2. I know about it but let the guidelines decide for me
- 3. It has little impact in my way of prescribing
- 4. I do not see resistance in my practice

Give your first choice amongst the 4 possibilities given above

## **About breakpoints...**

What is your perception about breakpoints and who decides about them

- 1. I guess that US CLSI has the best breakpoints
- 2. I have learned about EUCAST and may consider those as useful alternatives to CLSI's for my country
- 3. I'd favour national/CS American breakpoints
- 4. I still do not know what are breakpoints and/or their use

Give your first choice amongst the 4 possibilities given above